

### Publish Faster. Publish Smarter.

#### www.ariessys.com

# **Courtyard Boston Downtown Hotel** June 14-15, 2023 0

Aries

systems.

# **EMUG 2023**

### Supporting Authors II

Eric Graham Technical Product Manager Egraham@ariessys.com Beth Fitzhenry-Neale Product Manager Bfitzhenry-neale@ariessys.com


## Agenda

Welcome to Day 2

#EMUG2023

- Introduction to the Aries Ecosystem
- Writing Services
- Reference Formatting
- Conflict of Interest Disclosures
- Mobile Manuscript Status Check
- Data Repositories
- Resources
- Questions from Attendees

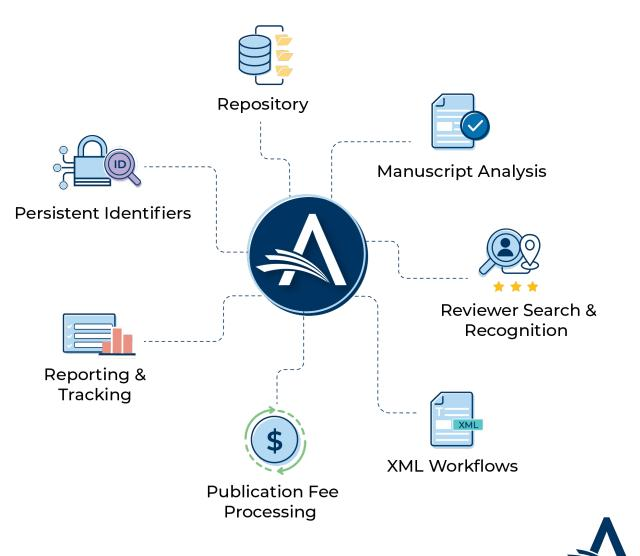




# The Aries Ecosystem

### The Aries Ecosystem: Integrated Solutions

- Connects users with best-in-class tools and services, all in one place and directly within workflow
- Comprised of both Aries and thirdparty technology that plug into EM/PM
- Enables publishers to address new initiatives and workflow/quality gaps without additional investment
- Continuously evolving to meet needs of the industry






Many tools and services within the Aries ecosystem support Authors and their workflows!

- More tools are covered in the Supporting Authors I session from Day 1!
  - Visit the Aries website to explore tools available across all branches of the Aries ecosystem and discover helpful resources for each tool







# Writing Services

Paperpal Preflight

### Writing & Language Challenges

- Hundreds of thousands of hours spent drafting manuscripts and proposals for publication each year
- Authors risk desk rejection if quality of manuscript/writing is poor
- 1 in 3 manuscripts are returned to Authors due to technical issues
- 87% of editorial offices perform technical/language checks manually
- 56% of manuscripts are checked two/three times before acceptance
- Authors and Editors experience delays to publication due to manual checks or additional revisions





### Paperpal Preflight

- AI-powered language and technical writing check tool
- Identifies complex writing errors and provides subject-specific language suggestions in realtime *prior* to manuscript submission
- Configurable: Technical check against journal's custom requirements
- Author can apply suggested corrections and continue with submission in EM



Accelerates Writing & Submission	
Improves Research Quality	
Increases Likelihood of Acceptance	
Saves Editors Valuable Time	



### Writing Evaluation & Suggestions

#### Evaluation

Upload your manuscript and preview a detailed summary of your paper's performance against these standard journal requirements to avoid desk rejection


Language	Structure
Inclusive Language	Manuscript Structure
Plain Language Summary	Structured Abstract
Grammar	Counts
<ul> <li>Mechanics and Style</li> </ul>	Abstract Length
Readability	Manuscript Length
Vocabulary	• Title Length
References	Use of Brand Names
Age of References	Use of Copyrighted Methods
No Citations in Abstract	Figures and tables
Number of References	Figure and Table Citations
Reference Citations	Figure Legends
Use of Self-citation	Table Legends

	Disclosures
	Author Contributions     Statement
	Conflict of Interest St
	Data Access Stateme
	Ethics Statement
	Funding Statement
	Metadata
ods	Corresponding Autho Address
	• List of Contributing A
s	List of Keywords
	Word Count

• Paper structure and evaluation uses the rules configured with the publisher's PaperPal account

nt		
of Interest St		
ess Stateme	Your Paperpal-edited Manuscript	
atement	John Paperpal, Jane Cactus	
Statement	Corresponding Author: example@example.com	Add a corresponding author's email address to let editors know how to get
onding Autho	Abstract	in touch with you.
	Estimation of learning curves is ubiquitously based on the proportion of	
ontributing A	correct responses within moving trial windows. <mark>Thereby</mark> Therefore, it is	
eywords	assumed that the learning performance <mark>stays</mark> remainsconstant within the	
ywords	moving windows, which may often not be the case. In the present study,	Introductory commas separate the introductory
unt	we demonstrate that this assumption's violations lead to systematic errors	part of a sentence from the
	in the analysis of learning curves <mark>, and</mark> . We explore the dependency of	main message, thus giving context for the message to
	these errors on window size, different statistical models, and the learning	come. An introductory
	phase. For reducing To reduce these errors in the analysis of single subject	comma is necessary here.
	data, we propose adequate statistical methods for the estimation of	
	learning curves and construction of confidence intervals in a <del>trial by</del>	Compound words can be
	trialtrial-by-trial manner. Applied to data from an avoidance learning	written in one of three ways – one word (mailbox), two
	experiment with rodents, these methods revealed performance changes	words (ice cream), or
	hannening occurring at multiple time scales across training sessions. Our	hyphenated (mother-in-





# Reference Check

Inera eXtyles

### **Reference Formatting & Validation**

- Many Author revisions are related to reference errors and required corrections
- External composition vendors sometimes paid to fix references
- Expecting Authors to follow journal's specific reference style may be unrealistic and burdensome
- Expensive bottleneck that poses risks to quality and publication time

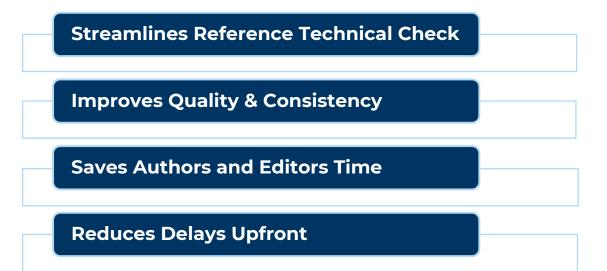




### **Automatic Reference Check**

- Automatically formats and validates submitted bibliographic information
- Extracts unformatted bibliographic metadata and uses heuristics to analyze, peel apart, and restructure
  - No pre-formatting required!
- Validate references by tagging elements in structured XML and queried against external databases to make a match
  - Links to PubMed and Crossref







### Inera eXtyles Reference Linking

Action 🗖 🔽	Title 🔺	Date Submission Began 🔻	Status Date ▲	Current Status 🔺		
View Submission Edit Submission Approve Submission Remove Submission View Reference Checking Results Correspondence Send E-mail	Reference Linking	Med. 1994;330 doi:10.1056/NE Medline:815919 <jrn>2. Alcohol-rela adults: United s Rep. 1991;40:</jrn>	:1426-1430 <u>JM19940519330</u> <u>98</u> ted traffic fatalitie States, 1982-198 178-179, 185-187	es among youth and young 9. MMWR Morb Mortal Wkly 1. Medline:1900563	ņ	8 <b>eXtyles Reference Check</b> The reference has no authors. Please proof carefully. (in reference 1 "Access of Medicaid recipients to, 1994").
		Work-Site treat nurses A contro doi:10.1016/SC Medline:91901	ment of hyperter bled trial. <i>Lancet</i> . 0140-6736(79)92 		Ċ	(i) Missing content This comment thread contains content that's not yet supported. Select it to view it in the Revisions pane.
		Section analysis Orthop Relat Re doi:10.1097/00 Medline:12151	<mark>s in revision total</mark> es. <mark>2002</mark> ; (401):2 )003086-2002080 900	000-00026.	Ç	eXtyles CrossRef Check CrossRef reports the author should be "The Medicaid Access Study Group" not "" in the reference 1 "Access of Medicaid recipients to, 100.4"
		<u>doi:10.1039/cc</u> <jrn><b>6</b>. Shen T-J, et <jrn><b>7</b>. Curcio F, Pe</jrn></jrn>	<u>9960000869</u> .al. <i>Protein Eng</i> . goraro I, Dello Ru	em Commun. <mark>1996</mark> ;869 n> <mark>1997</mark> ; <mark>38</mark> :xxx. usso P, Falleti E, Perrella G,		(i) Missing content This comment thread contains content that's not yet supported. Select it to view it in the Revisions pane.



# Configuration

### PolicyManager

PolicyManager > ProduXion Manager > Configure Reference Checking

#### 🖃 🞯 ProduXion Manager

Configure Artwork Quality Checking Configure Automatic Production Initiation Configure Automatic Copy of Target to Actual Publication Information Configure Book Processing Configure NIHMS Embargo Period Rules Configure Submission Workflows and Production Tasks Configure Schedule Group Production Tasks Configure Task Manager Policies Set Production Task Deep Link Expirations Configure Identifiers Displayed in Production Tracking Configure Production Statuses Define National Holidays Configure Automatic DOL Assignment Configure Reference Checking Configure Attachment Security Edit Instructions for Attachments Set Attachments Deep Link Policy



### **Configuration: Select Methods**

#### Configure Reference Checking (powered by eXtyles X)

Configure one or more Reference Linking methods and the workflow points that will trigger Reference Checking. Add any instructions and text you would like to display on the results page. Submit this page, then click the 'Edit Submission Item Types' link to select at least one Submission Item for Reference Checking.

#### Select the method(s) for Reference Linking:

Use PubMed ID
Display error messages on results page
PubMed Automatic Reference Correction (Add missing data only)
PubMed Automatic Reference Correction (Add missing data and replace incorrect data)
Use CrossRef DOI
CrossRef Automatic Reference Correction (Add missing data only)
CrossRef Automatic Reference Correction (Add missing data and replace incorrect data)



### **Configuration: Workflow Triggers & Source Files**

No Reference Checking	Reference Linking Only	Reference Cleanup and Linking	
۲	0	0	Original PDF Building by Author
٢	0	0	Original PDF Building by Editor
۲	0	0	First Reviewer Invited/Assigned for Original Submission
0	0	۲	Revised PDF Building by Author
0	0	۲	Revised PDF Building by Editor
0	0	۲	Author Notified of Editor Decision in the 'Accept' Decision Family
0	0	۲	Author Notified of Editor Decision in the 'Revise' Decision Family
٢	0	0	Create Submission

#### Select the workflow points that will trigger Reference Checking:

$\bigcirc$	Source file can be carried forward during Revision
	Automatically replace original file with cleaned-up file.
0	Source file cannot be carried forward during Revision



### **Configuration: Customize User Instructions**

• Customize the instructions displayed on the Reference Checking Results page for Authors, Editors, and Reviewers

#### Customize Instructions Displayed on the Reference Checking Results Page

То /	Authors:
Line Wrap: soft 💌	Insert Special Character
PubMed or CrossRef link, it has been either the citation could not be identif	al citations. If the journal citation has a validated. If 'Not Checked' is displayed, fied as a journal citation, or the linking Validated' is displayed, the journal citation service.
	1.
View Default Instructions	Revert to Default Instructions




### **Configuration: Submission Item Types**

• PolicyManager > Submission Policies > Edit Submission Items

Item Type: Manuscript
Maximum 256 characters
Item Type Family: Document
This Submission Item Type is a Companion File (not built into PDF)
Reviewer PDF Handling Build Item and Hyperlink to the Item into the PDF
Author/Editor PDF Handling Build Item and Hyperlink to the Item into the PDF
Auxiliary PDF Handling Create Link for Image Files only (TIF, GIF, JPEG, JPG, PICT, BMP, PSD, WPG, PNG)
Important Note: If 'Build Hyperlink to the Item into the PDF(Item Not Displayed in PDF)' is selected, there is no restriction on the uploaded file's extension or content. All uploaded files are checked for viruses.
URL/URI/External Resource Entry (in lieu of file upload): Hidden 👻
Display with automatic line numbering in PDF
Include this Item Type for Artwork Quality Checking
Include this Item Type for checkCIF
✓ Include this Item Type for Reference Checking
This Item Type will contain reference annotations. Example





### **Conflict of Interest Disclosures**

AAMC's Convey

### Challenge with Conflicts of Interest (COI)

- COI standards/policies vary between journals and are unevenly applied
- Authors need to manually collect the co-Author disclosures and send reminders
- Authors need to upload the disclosure files manually depending on the requirements of publications
- Authors have no visible way to know the status of each co-Author's submission of COI interests
- Publications often see discrepancies in disclosures





### **Automated COI Disclosure Workflows**

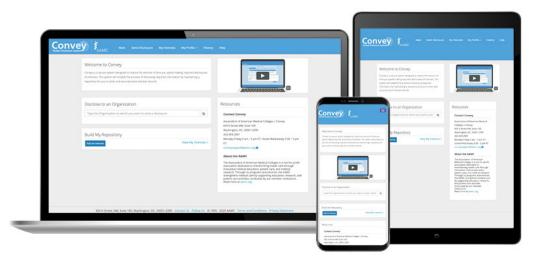
- Request, retrieve, and view Author disclosures and attachments
- Industry standard disclosure forms to eliminate redundancies
- Centralizes Author COIs to a single platform
- Decreases need for Authors to fill out questionnaires across multiple journals and Editors to manually sift through PDFs







### **Convey: How it Works for Publications**





Set your organization's policy and instructions



Select the data elements you want to receive from your disclosers



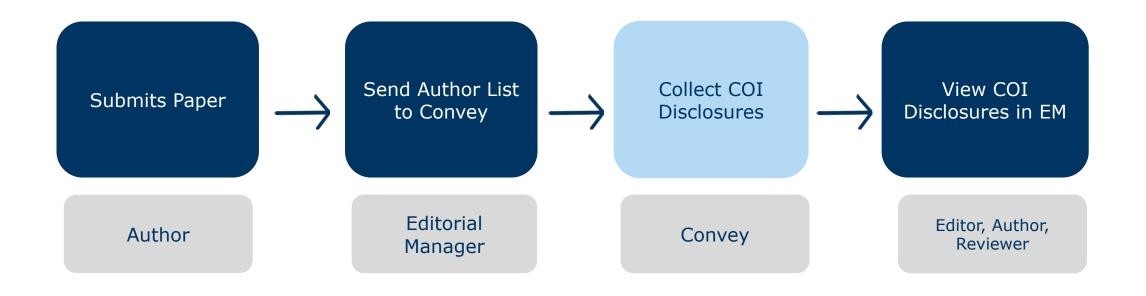
Create additional questions to ask disclosers



Start collecting disclosures through Convey



### **Convey: Author Experience**





### **Convey: Matching Authors**

lanage [	Disclose	rs - Gov	ernance Com	mittee				<b>Creating Relationships</b>
ist Name Disclosers	Rei	quest Date	Status	~	Submission Date	Disclosure Incompl	lete Add Import	Matching if set to Clone
Title       Ms.       Ms.	Last Name Winningham Sims Roberts	First Name       Stacey       Stella       Alexandra	Email         swinningham@aamc.org         ssims@aamc.org         aroberts@aamc.org	ID 6605 \$7553942 R6593658	Request Date	Status       Submitted       5/15/20       Cloned: 6/18/20       Not Started       Not Started	- Select Action - 👻	Each Author has their own account to prevent duplicates
Dr.							- Select Action -	



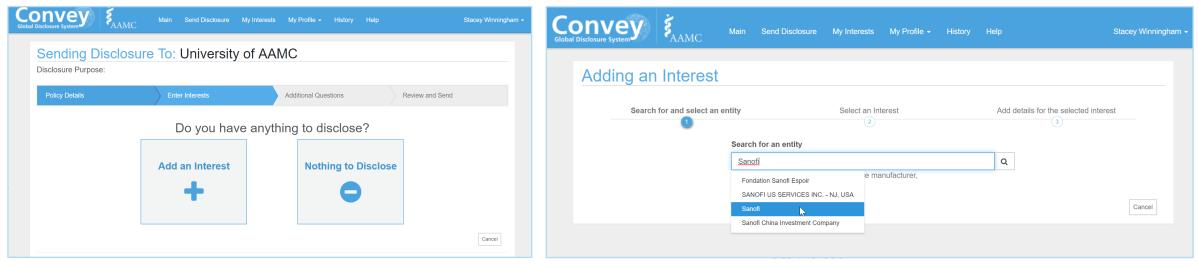
### **Convey Emails Author with Deep Link**

File Message	Help Acrobat	Q Tell me what y	you want to do							
ि ∭ — ∧ - Delete Archive	← Reply 日 ← Reply All 다. ← Forward 日 ・	$\stackrel{▶}{\longrightarrow}$ Stacey → To Manager $\stackrel{▶}{\frown}$ Team Email		Mark Unread Edi Categorize - Edi Follow Up -	O A <sup>())</sup> ting Speech	Zoom Insights	View			
Delete	Respond	Quick Steps	5 Move	Tags 🕞	ž					
D Do_Not_F	020 11:33 AM Reply@aamc.org IT: Submit Your Disclos	sure!			<b>\$</b> <sub>AAM</sub>	С				
To 🛛 🥺 Stacey Winningham	1					Sign In				
Retention Policy 24 Month	ns Delete All Folders (2 year	rs)	E	xpires 6/15/2022						
						Username Enter Username				
						Enter Osername				
Start Disclosure for E	Editorial Manager Tes					Password			Don't have an account?	
If you already have a	a free AAMC account:					Enter Password			account to begin accessing products and services.	
Click the Sta	rt Disclosure for Edit	orial Manager Test	link above, log in wi	in your AAMC username	e, a	SIG	N IN		CREATE ACCOUNT	
If you do not have a	free AAMC account:					FORGOT YOUR USER	NAME?			
	nt Diaslassus fau Edit					FORGOT YOUR PASS	WORD?			
		-		click "Create AAMC Act amc_registration@aam		NEED HELP?				
Click on the Once your a	link provided in the c	confirmation email t curn to this email an	o verify/activate you			k above, log in with yo	ur AAMC			
		•		nail. If you did not receiv email resent. Please add	. 2					-
		,				,	<b>▼</b>			

### **Author Workflow in Convey**

- Step 1: Review Organization's policy and instructions
- Step 2: Enter interests and relationships

Policy Details	Enter Interests	Additional Questions	Review and Send
Policy & Instructions			
	as well as those financial interests of the personal interests held within the last 12 months and o	on's spouse or dependent children. Individuals discle over a threshold of \$5000.	using to the University of AAMC are expected to
		IC to match your disclosure to your institutional reco the box for this disclosure. If the Disclosure Purpose	
add your ORCID identifier or t 'Annual Disclosure'. This organization accepts OR	ype your University of AAMC employee ID into CID iD as your Discloser ID. If you already have		e is not filled in for you automatically, please type in retrieve or create it by clicking the ORCID icon above
add your ORCID identifier or t 'Annual Disclosure'. This organization accepts OR the Discloser ID field. If Conve	ype your University of AAMC employee ID into CID iD as your Discloser ID. If you already have	the box for this disclosure. If the Disclosure Purpose a an ORCID iD or would like to obtain one, you can r	e is not filled in for you automatically, please type in retrieve or create it by clicking the ORCID icon above



### **Author Workflow in Convey**

Globa	<b>Sending Disclosure</b> Disclosure Purpose:	Main Send Disclosure My		listory Help	Stacey Winninghan	am 👻	<ul> <li>Step 3: Answer discloss specific additional que</li> </ul>	
	Policy Details	Enter Interests	Additional Questic	ns	Review and Send		specific additional que	2500
	by reviewing this submitted disclosure, wh for future disclosures. Additional Questions		information that you enter here will Do you want to rev	not change or add	te future, you will be able to see your answers to the interests saved in My Financial Interests tion's policy & instructions? Add an Interest			
	Required			Financial In	terests Not Included In This Disclosure			/ Edi
				you excluded		interests wi	I' repository but will not be disclosed to this organization. These interests were either automatic will be disclosed to this organization by clicking Edit in this section or the one above. If there are sed to this organization.	
				Certificatior	1			
•	<ul> <li>Step 4: Rev</li> </ul>	view and se	end	I certify th	at the information I am disclosing is complete a	e and accu	curate	

• Step 3: Answer disclosure specific additional questions

🖋 Edit

Back Certify and Submit

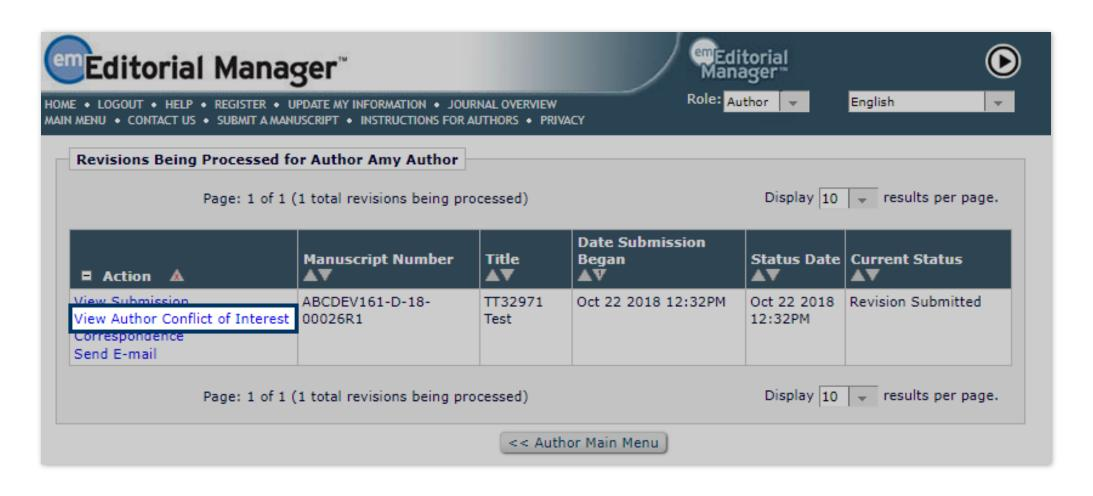
### **Reports: Viewing COI Disclosures in EM**

- Two Standard COI Disclosures Reports:
  - **Full Report:** View all Author disclosure information with access to download PDF files
  - **Restricted Report**: View redacted disclosure information (designed for Reviewers who are Anonymized in the peer review process)
- Which report the user sees depends upon their role permissions and the configuration
- The way the data displays is dictated by the Convey Reports associated with your Policy





### **Author View the COI Disclosure in EM**





### View the COI Disclosure in EM

Conflict of Interest Disclosures for Manuscript Number: DEMO170-D-19-00015 "Test Submission"						
	Close					
All available Conflict of Interest disclos Request Updated COI Data	ure information is displayed below. You may use the 'R Last Updated Oct 17, 2019	Request Updated COI Data' to request more recent data.				
Authors						
Name	Disclosure Status	<u> </u>				
Randy Jordan	Aug 19, 2020	•				
Yitzhak Rabinowitz	Yitzhak Rabinowitz Not Requested Indicates the disclosure has induc					
Alexandra Roberts	Not Requested	~				
Ganguli S	Not Requested	~				
234 sdf	May 22, 2020	•				
Discloser Identifier: 01_SP_cloning Show Full Details Download F	DF	12, 2020				
Summary of Financial Interests test (Copyright), test (Patent), 3M Company (Spouse/Partner: Gift)						

- Permissioned users can view the report (either Full or Restricted view)
- Customize page instructions by user role
- Real-time data pulled each time page is rendered or refreshed
  - Authorized Editors can request updated data
- Click "Show Full Details" and "Download PDF file"
  - View Supporting Information and Files



### **View the COI Disclosure: Report**

Discloser Identifier Show Fu	Leaha Hindert					
Summary c 180 Med Acadia P Americar asdasd c Medutrim	Editorial Manager Te Identifier: 24521342	est Purpose: Demons Annual Disclosure		ose, Aug 11, 2020, 2:53:07 PM		
3M Com Medutrin 180 Med	Summary of Financial Inte	erests	Americar	Go back to summary view	- 1	
Surgi-Ca 3M Comj	Company or Organization		Americar Pfizer (S	Additional Information	- 1	
3M Com test Othe	Entity	Interest Type		1. What order is it?	- 1	_
A-dec, In Mission F SurgiQue Surefire	180 Medical, Inc.	Consultant	Alexandra Stella Sim	a. <b>Independent Contractor - Other</b> 3D Systems Test		<ul><li>✓</li><li>■</li></ul>
Tactile S Admedus			Bob Smith	b. Independent Contractor - Expert Witness 3M Company test	- 1	<b>E</b> ~
SurgiQue Takeda E	Close		Colin Stee	c. Independent Contractor - Consultant A. James Clark School of Engineering	- 1	~
3D System	s (Employment)			d. Employment ACADIA Pharmaceuticals Inc		
			Colin Stee	e. Employment Smiths Medical ASD. Inc.	-	<b>FI</b> ^
			Discloser Identifier Show Fu	Close Il Details Download PDF	_	

### What if the Author List Changes?

- When Authors are added or removed an automatic update is sent to Convey
- Once an Author is removed, the Author is no longer visible on the Conflict-of-Interest Disclosure page and is set to a status of "ARCHIVED" in the Convey records
- New Authors will receive a request to disclose their interests and relationships





### **Example Anonymized COI Report**

- Alias replaces Author name and email
- A row for each Interest Type
- Export All Data
- Filter and Sort with funnel icon in top right corner

available Conflict o	f Interest disclosure informatio	n for the authors of this s	ubmission is displayed below.	
		Last	Updated: 05/25/2021 12:35:07	
				Ŧ
Name	Disclosure Date	Interest Held By	Interest Type	Entity / Licensee
Discloser 001	04/01/2021 6:59 PM	Self	Independent Contractor - Other	Oxford Brookes University
Discloser 001	04/01/2021 6:59 PM	Self	Other IP	
Discloser 001	04/01/2021 6:59 PM	Self	Copyright	
Discloser 001	04/01/2021 6:59 PM	Self	Other IP	
Discloser 001	04/01/2021 6:59 PM	Self	Employment	Aries Systems
Discloser 001	04/01/2021 6:59 PM	Self	Independent Contractor - Other	University Of Birmingham
Discloser 002	04/01/2021 6:52 PM	Self	Employment	Oxford Brookes University
Discloser 002	04/01/2021 6:52 PM	Self	Independent Contractor - Expert Witness	British Medical Association
Discloser 002	04/01/2021 6:52 PM	Spouse/Partner	Stock	Oxford University Press
		Self	Independent Contractor - Consultant	Oxford University Hospitals NHS Trust

Conflict of Interest Disclosures for Manuscript Number: DEMO.2021.0003 "Diabetes Mellitus Submission"



### **Editorial and Production Task Transmittals**

**Questionnaire Options** 

- Include COI Disclosures XML Files
  - Convey returns an XML file(s) for each Author, when available
- Include PDF when configured for the COI Disclosures
  - Convey returns a PDF file(s) with all supplemental files included for each Author, when available
- Editorial Manager Zips Files with other Transmittal Files

	Use Custom Questionnaire:	None 🔻
	FTP Options	
	Submission Production Task Transmittal Method:	General Submission Production Task Export
		$\Box$ Allow task assignment and FTP without Assignment Files
		□ Include Aries Import XML file in transmittal
		☑ Include XML version of Author COI data files in transmitt
		☑ Include PDF version of Author COI data files in transmitta
		FTP task without go.xml file
		$\Box$ Use Manuscript Number for package file names
		□ Rename transmitted files by File Reference
	Secure FTP Server address (e.g. sftp://ftp.ariessys.com[:21]):	
xml version="1.0"</th <th>encoding="UTF-8" standalone="yes"?&gt;</th> <th></th>	encoding="UTF-8" standalone="yes"?>	
	ckages xmlns:ns2="http://ns.medbiq.org/name/v1/	1
	.medbiq.org/address/v1/"	
xmlns:ns4="http://ns.	.medbiq.org/member/v1/"	
-	.medbiq.org/Disclosure/v1/"	
-	nvey.aamc.org/ <u>conveydisclosure</u> /v1/"	
1	.medbiq.org/common/v2/"	auired
-	ww.w3.org/2004/08/xop/include"	Import
	ww.w3.org/1999/xlink">	
	nancialInterestPackage>	
<a>style="text-decoration-color: blue;"&gt;</a>		
	<u>ureProfile</u> >Sample	
<ns<u>5:Creatior</ns<u>		Th:
	ueID domain="AAMC ID">20956015 <th></th>	
< <u>ns5:Uniqu</u>	<u>ueID</u> domain=" <b>Disclosure Identifier</b> ">T123 <th>:UniqueID&gt;</th>	:UniqueID>

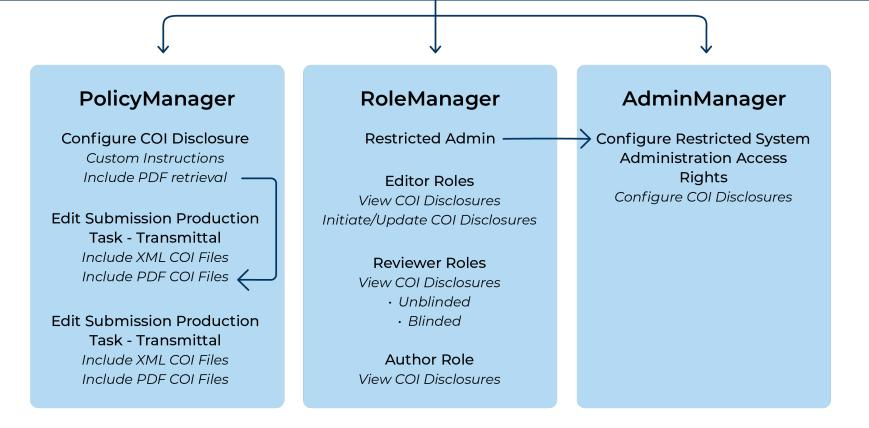


This material contains information that is proprietary and confidential to Aries Systems. It cannot be shared with third parties without Aries Systems' consent. ARIES SYSTEMS PROPRIETARY & CONFIDENTIAL. DO NOT COPY. DO NOT DISTRIBUTE.

## **Configuring Convey for EM**

Publication/Publisher must have relationship with Convey to integrate!

Aries Account Coordinator configures/enables with the information provided by Convey





## **Configuration: Role Permissions**

<b>Edit Role Definition</b> Role Name: Author Check the functions that this role is permitted to perform.	<ul> <li>Permissions for Pending Assignments and Completed Assignments</li> <li>View Status History</li> <li>View Correspondence History</li> <li>Reviewer Role(s)</li> <li>View Corresponding Author</li> </ul>
<ul> <li>✓ View Status Date</li> <li>✓ View Current Status</li> <li>✓ View Other Author Status</li> </ul>	<ul> <li>✓ View Author COI Disclosures</li> <li>○ View Unblinded Version</li> <li>● View Blinded Version</li> <li>□ View Sim</li> </ul>
<ul> <li>View Other Author Status</li> <li>Manage Other Authors</li> <li>Edit Other Author E-mail Address</li> </ul>	□ View che       ✓       View Duplicate Submission Check Results         □ Øview F       ✓       Initiate checkCIF         Editor Roles
Allow Access to Reviewer Names and Reviews:	✓ Ouploa       ✓ View checkCIF Results         Bibliographic Search
<ul> <li>○ After First Decision</li> <li>✓ Send Ad Hoc E-mail</li> <li>✓ View Author Related Correspondence History</li> </ul>	Publons w/ Abstract     View Author COI Disclosures
<ul> <li>✓ View Author COI Disclosures</li> <li>✓ View Similarity Check Results</li> </ul>	Request Updated COI Disclosure Data     View Editorial Status History



## **Configuration: Instructions & PDF Disclosures**

• PolicyManager > Submission Policies > Configure Conflict of Interest Disclosure


#### **Configure Conflict of Interest Disclosure** The instructions displayed for Editors, Reviewers, and Authors when viewing COI data in Editorial Manager may be customized below. Submit this page to save your changes. View Conflict of Interest Disclosure (Author View) Insert Special Character Submit Cancel All available Conflict of Interest disclosure information Page Instructions for the authors of this submission is displayed below. View Conflict of Interest Disclosure (Editor View) Insert Special Character All available Conflict of Interest disclosure in for the authors of this submission is display View Default Revert to Default Instructions Instructions View Default Revert Retrieve disclosures in PDF format (in addition to the default XML format) Instructions View Conflict of Interest Disclosure (Reviewer Insert Special Character View) Submit Cancel All available Conflict of Interest disclosure in for the authors of this submission is displayed below.

## **Configuration: Disclosure Workflow Triggers**

- PolicyManager > Submission Policies > Edit Article Types
- Article Types can be configured to initiate the collection of disclosures at different workflow points
- Author List Changed Added or Removed is automatically done once the collection has been initiated

Allow file uploads from arXiv.	er	
Similarity Check:	Send Reviewer PDF on Initial Submission Send Reviewer PDF on First Revision Send Reviewer PDF on Final Disposition to Accept	You must also set up Automatic Transfer to a checking service on the Configure Similarity Check page. Editor and Publisher Roles can be configured to send files by Automatic Transfer from the File Inventory or Technical Check pages even if you do not enable the options on this page.
Duplicate Submission Check:	Check for duplicate submissions to Editorial Manager	<i>You must also enable the check for duplicate submissions on the Configure Duplicate Submission Check page.</i>
Conflict of Interest Check:	Retrieve COI Disclosures for this article type.         Automation options for retrieving COI Disclosures:         Image: Second content of the publication         Image: Technical Check is Completed         Image: First Editor Assigned         Image: Revised Submission Sent to Publication	To manually request COI Disclosures, do <i>not</i> check any of the automation options. Editors will need permission configured in RoleManager





## Chinese Mobile Manuscript Status Check

Charlesworth WeChat Gateway

## **Chinese Scholarly Publishing & WeChat**

- China is a leading producer of academic papers
  - 39% increase in output 2014-19
  - 20.9% of world output in 2019
  - 3,500+ research-focused institutions
- WeChat is the leading instant messaging, social media, and mobile payment app in China
  - 1.15 billion monthly active users, 82 mins of daily engagement (<u>Walk the Chat</u>)
  - 34% of total mobile data traffic in China is based in WeChat (<u>Walk the Chat</u>)
  - 83% of WeChat users use the general app for work (ChinaChannel)





## **Charlesworth WeChat Gateway & EM**

- WeChat Gateway is a web-based content marketing and Author communication platform for STM
- Provides Authors access to status updates on their submitted manuscript
  - Allows Author to self-check the status of their manuscript through publication's WeChat account
  - Allows journal to push customized status notifications to the Author
- Manage journal WeChat posts and analytic dashboards to inform China marketing strategy





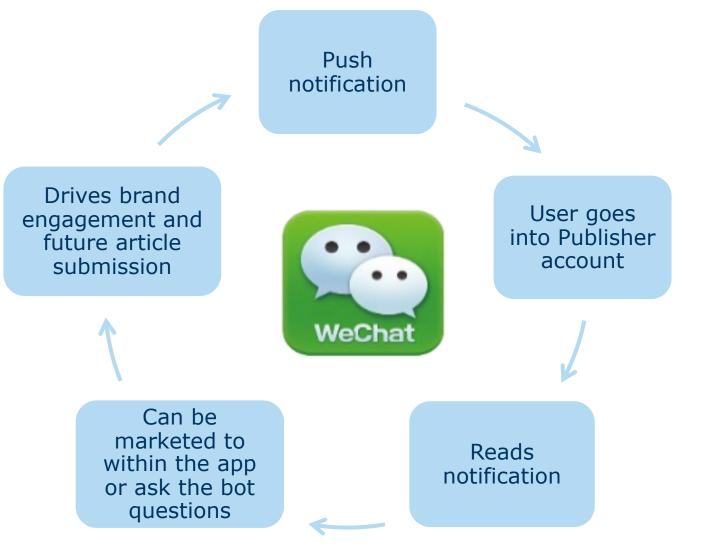
Increases Engagement with International Researchers

**Promotes Transparency and Visibility for Authors** 

Saves Editor Time by Reducing Author Queries

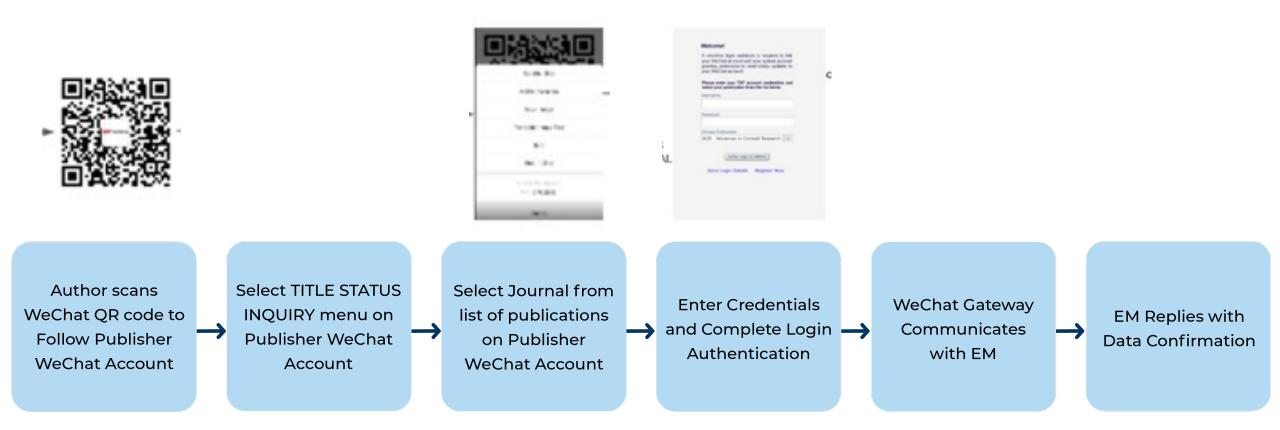


## WeChat Gateway: How it Works





## **Connecting WeChat with EM Site**





## Link WeChat Account to EM Account



A one-time login validation is required to link your WeChat account with your <publication full name> single sign on (SSO) for your Editorial Manager account.





Random Journal Title

A one-time login validation is required to link your WeChat account with your <publication full name> Editorial Manager account granting permission to send status

Help?



Register Now



Random Journal Title



Success

You have successfully validated your <publication full name> EM Account.

Please allow 24 to 48 hours for us to complete the connection of this account with your WeChat account for status notifications of your submissions.



Random Journal Title

Help with Logging In

Why do I have to Login?

You have reached this Login page because this is the first time you are requesting to receive status notifications for one or more of your submissions. We must first validate your login credentials with the publication for security purposes.

What Login Credentials Should I Use?

Enter the username and password you normally use to view your submissions for the selected Publication. Once you have successfully entered your login credentials, you will not be asked to complete this step again.

Return to Login Screen

Software Copyright @ 2020 Aries Systems Corporation.

Software Copyright @ 2020 Aries Systems Corporation

Software Copyright @ 2020 Aries Systems Corporation.



Aries Privacy Policy | Publisher's Data Use Privacy Policy

Software Copyright © 2020 Aries Systems Corporation. Aries Privacy Policy | Publisher's Data Use Privacy Policy

## **Pull Notification**




- Use Charlesworth Gateway Chat
   Bot for Pull Notifications to Authors
- Authors never have to leave
   WeChat to get a status update
   on their submissions



## **Unlink WeChat from Publisher EM Site**

		Insert Special Character	
Undete Mr. Tufermention	Login Information		1
Update My Information To update any information, make the changes on the form and click Submit. Required fields have an asterisk next to the label.	Username *	The username you choose must be unique within the system. If the one you choose is already in use, you will be asked for another.	<ul> <li>Update My Information Page</li> </ul>
Edit 'Go to' Publication List	Password *	Password Rules	
Correspondence History	Re-type Password *	•••••	
	Default Login Role:	The default login role is the user role that will be used if you strike the enter key when logging in and you have not made a specific selection.           Publisher	<ul> <li>Search People – Update Information</li> </ul>
	Linked Accounts	WeChat Notification Channel Unlink	<ul> <li>Under "Linked Accounts" section</li> </ul>
		Insert Special Character	
	Personal Information		
	Title	(Mr., Mrs., Dr., etc.)	
	Given/First Name *	Mary	
	Secondary Given/First		





# Data Repositories

Dryad, Figshare

## **Data Availability**

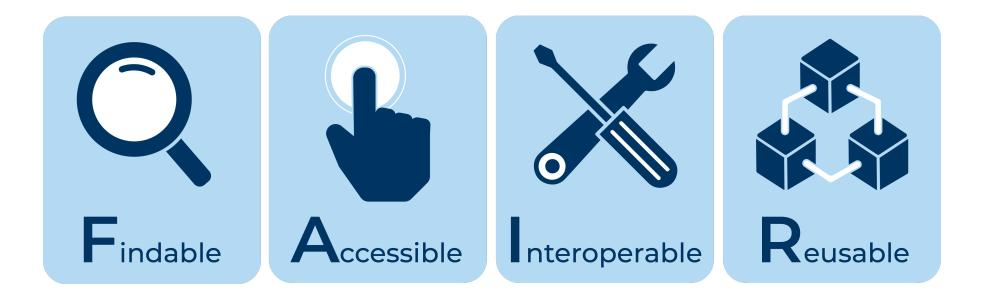
- Many publishers encourage or require Authors to make some/all of their research data available to the journal/public
  - Data Availability Statement
- Most publishers have their own data sharing policy and require compliance
- Can be arduous for Authors to share larger supplemental files and locate older data/digital assets
- Authors may experience delays to publication if data is shared later in the editorial process





## **FAIR Guiding Principles**


- Many publishers align with the FAIR data framework
- Aries supports the FAIR Guiding principles
- Community-agreed framework for scholarly data





## **Data Repository Deposits from EM**

- Seamless deposit of data during the Author submission process
- Publications may select which repositories Authors can deposit files and submissions to
- Allows datasets, image banks, video libraries, etc to be cited and linked
- Powered by Aries' Repository API:
  - Generic design: flexible for universal thirdparty repository partnerships
  - Repository DOI displays for repository items on the file inventory page
  - Configure repository profile while allowing custom configurations for specific publishers





## **Repository Integration Options in EM**

- 1. Author deposits dataset to repository and pastes URL to dataset within EM as a "URL/URI/External Resource" Submission Item
- Author can upload to repository from EM during the submission workflow –
   Author interacts with EM and popup page hosted by repository
- Behind-the-scenes upload to repository from EM during the submission workflow – Author interacts with EM



### Author Enters URL to Dataset During Submission

Dataset		
Descriptio Dataset	n	
URL/URI http://	/External Resource L	ocation:

## **Author Enters URL to Dataset**

- Author can preview the URL to ensure it was copied/pasted correctly
  - Journal can configure a Preview to be required
- URL can be included in Reviewer PDF and accessed throughout EM by permissioned users

hange	Item Type of all Choose 👻	files to Choose 👻 Change Now		Chec	k All Clear All
Order	Item	Description	File Name	Size Last Modified	Actions Selec
1	Dataset 👻	Dataset	External Item	May 19 2021 12:56PM	Access Item





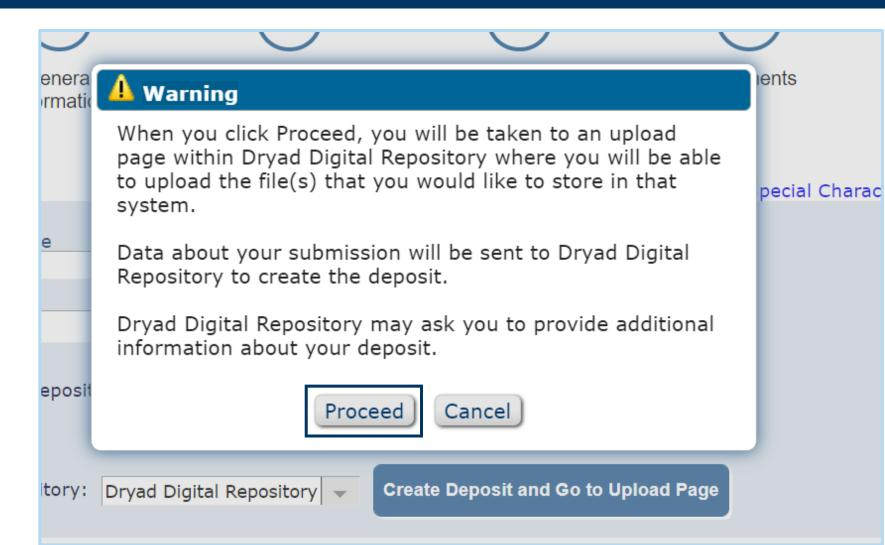
### **Dryad Integration: Upload via Page Within Repository**

- Author selects the repository from the drop-down list on the Attach Files EM submission page
- Create Deposit and "Go to Upload Page" button is displayed

<b>O</b>	-0	<b>─</b>	- <b>O</b>	- <b>O</b>	- <del>O</del>	
Article Type Selection	Attach File	General Information	Review Preferences	Additional Information	Comments	Manuscript Data
					Insert Special Character	
✓ Manuscript Please provide all	nv	Select Item Type Dataset		<b>v</b>		
additional items.		Description Dataset				
		Select a repository then upload				
		Select a repository: Dryad D Please C Dryad D		eate Deposit and Go to Up	load Page	
			$\uparrow$			



## **Dryad Integration: Informational Alert for Author**



A pop-up alert informs
 Authors that this option will
 redirect to an upload page
 within the repository

"Proceed" opens the "Upload
Files" to Repository popup window displaying the
repository's user interface
and passes information to the
repository to start the deposit



## Dryad Integration

#### Dryad Interface and Deposit

🖗 DRYAI	)		Admin 🔻   Expl	ore Data   Abou	t 🔻   Help 🔻	Search My Datasets
		You are editing Daniella	a Lowenberg's dataset.		Cancel	and Discard Changes
Describe Datase	et 🔶	Upload	Files	$\rangle$	Review	and Submit
Describe Your Da	ataset					
Preliminary Information						
My data is related to:						
	<b>B</b>	ſ			Ħ	
	nuscript in progress mation. You may either enter t		hed article it or choose to autofil		ther or not applicated on the information	
Please provide the following infor				ll your dataset base *		
Please provide the following infor			e it or choose to autofil Manuscript Number *	ll your dataset base *		
Please provide the following infor Journal Name * eLife Import Manuscript Metadata	mation. You may either enter t		e it or choose to autofil Manuscript Number *	ll your dataset base *		
Please provide the following infor Journal Name * eLife Import Manuscript Metadata Dataset: Basic Information	mation. You may either enter t		e it or choose to autofil Manuscript Number *	ll your dataset base *		
Please provide the following infor Journal Name * eLife Import Manuscript Metadata Dataset: Basic Information	mation. You may either enter t	the information and leave	e it or choose to autofil Manuscript Number *	ll your dataset base *		
Please provide the following infor Journal Name * eLife Import Manuscript Metadata Dataset: Basic Information Dataset Title *	mation. You may either enter t	the information and leave	e it or choose to autofil Manuscript Number *	ll your dataset base *		
Please provide the following infor Journal Name * eLife Import Manuscript Metadata Dataset: Basic Information Dataset Title * Coordinating Manuscript Submis	mation. You may either enter t	the information and leave	e it or choose to autofil Manuscript Number *	ll your dataset base * .ife-66715		tion you supply below.

### **Dryad Integration: Accessing the Deposit from EM**

- Author is returned to EM, repository returns the URL(s) to EM
- View deposit via hyperlink to repository in File Inventory and other pages
  - (Editing is not available for <u>Editors</u> from File Inventory)
- Author-facing pages allow the Author to both Access and Edit the Item

Submission Files									
Check Al Clear All	Action	Item	Description	Item Family	File Name	Size	Modified	QC	Display On TF
	Download	Manuscript	Manuscript	Document	Sample Manuscript.docx	17.7 KB	May 28 2019 12:24PM	Error	
	Access Item	Repository Item	Repository Item	Default	External Item		Jul 9 2019 5:44PM	N/A	
Upload	Upload Companion Files								

\* 2 URLs maybe be returned: "View" URL and optionally, an "Edit" URL for Authors



## Fishare Integration: Upload Page within EM

- Author selects the repository from the drop-down list on the Attach Files page in EM
- "Go to Upload Page" button is displayed

Select Item Type
Dataset
Description Dataset
* If your manuscript is accepted, this journal offers automatic deposit of your files into Data Repositories. Please confirm which files and repositories you would like to select. These
deposits will be embargoed until 30 days after publication.: Please Choose a Value 👻
Upload to repository O Enter URL/URI
Select a repository: Figshare Go to Upload Page



## Figshare Integration: Upload Page within EM

- The "Upload Files to Repository" popup window opens in EM
- Author can upload multiple files in the same deposit
  - Uploading a file on this page will trigger an API call to the repository to create the deposit and send the file and metadata to the repository

#### **Upload Files to Figshare**

Enter additional data about your deposit in the fields below. Required fields appear in red and are labeled with an asterisk. After you have uploaded a file, an Update Metadata button will appear on the page. To edit information in these fields, enter the new text and click the Update Metadata button.

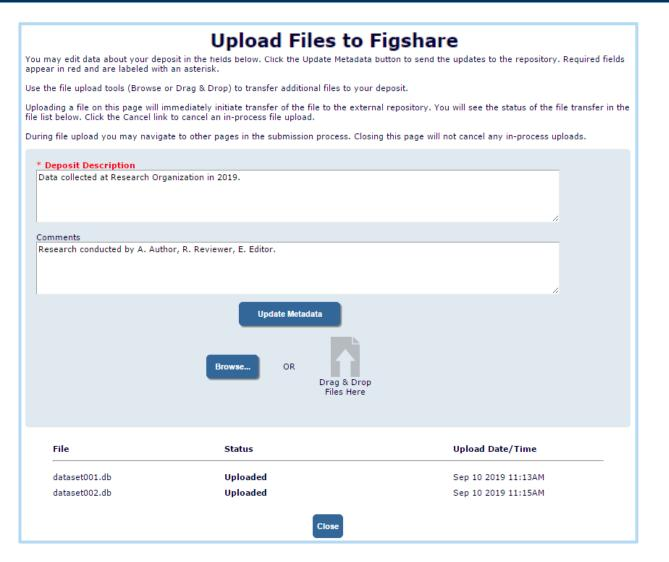
Uploading a file on this page will immediately initiate transfer of the file to the external repository. You will see the status of file transfer in the file list below. Click the Cancel link to cancel an in-process file upload.

During file upload you may navigate to other pages in the submission process. Closing this page will not cancel any inprocess uploads.





### Figshare Integration: Add Files/Edit Metadata for Deposit



- EM page shows previously uploaded files
- Allows update of Metadata
- Allows upload of new files
- Author-facing page; Editors cannot access



## After Upload: Access, Edit, or Add!

- Author stays in EM; repository returns the URL(s) to EM
- Author can access, edit, or add items deposited
- Editors can only "Access Item"

The order in which the attached items appear	is the order established by this publication.	. You may re-order any items of the same type by	y dragging and dropping them into
place.			

Order	Item	Description	File Name	Size Last Modified	Actions	Select
1	Manuscript 👻	Manuscript	Manuscript.docx 9	9.6KB Sep 09 2019 05:00PM	Download	
2	Repository Item	Repository Item	External Item	Sep 09 2019 05:00PM	Edit Data Access Item Add Files/Edit Metadata Edit Item	
Update	File Order				Remove Check All Clear A	I
					Back     Proceed	<b>&gt;</b>

## **Access & Edit Item**

You are previewing this dataset.		
Dataset for submission : Dataset for submissio	ataset (Repo)	Example interface within repository
Description of this data	Categories	
Test2	Title of the dataset	
Experiment data files	Dataset for submission : Dataset (Repo)	
Wm Herschel Portrait.jpg	Contributor(s):       Image: Anton Heimann       + Add         Research data files       Upload files of any type, up to a maximum of 10GB for the dataset. <b>U</b> Upload Files          Image: I	
<ul> <li>User can view the dataset</li> </ul>	+ Drop any filetype to upload	
by clicking on the file name	Scientific disciplines covered by this data	
or download the dataset	Enter the name of the scientific discipline	
<ul> <li>Author can add files or change metadata</li> </ul>	Aerodynamical Test x	

## **Display of Repository Item in a PDF**

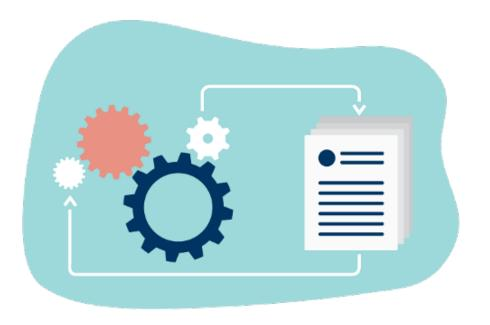
• URL returned from repository is built into the EM PDFs





## **After Initial Upload: Workflow Points**

- At revision: Repository automatically updated with submission status and other submission metadata. New files uploaded directly to repository or from EM page
- At final decision: Repository automatically updated with submission status and other metadata
- At publication (ProduXion Manager users): Repository updated with submission status and other metadata if configured as a Production Task





# Repository Configuration

System Admin Settings Each Repository made available behind-thescenes by Aries Account Coordinators

- PolicyManager > Add/Edit Submission Item Type
- PolicyManager > Edit Article Type
- PolicyManager > Submission Production Task



#### Add/Edit Submission Item Type (e.g. "Dataset") in Supplemental Family

Item Type: Dataset

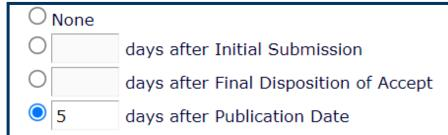
Item Type Family: Supplemental

If the checkbox below is selected, authors will be required to deposit this file to a repository during the submission process (or enter a URL/URI for the item). This item will only be built into the system PDFs as a hyperlink.

✓ This Submission Item Type is a Repository Item

#### 🗹 Dryad Digital Repository

Repository Embargo Date (this setting will be included in the metadata sent to the repository):



The following instructions will display on the Attach Files page to authors who select this item:

Select a repository then upload your file.



## **Add/Edit Article Type**

• Enable the Submission Item Type for submission as Optional or Required for the Article Type, and set other parameters

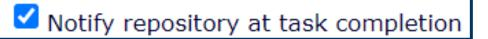
Dataset	New Submission	Revised Submission
Required for Submission:	Optional 👻	Optional 👻
Allow Offline Submission:	Hidden	Hidden 👻
<ul> <li>Exclude from Reviewer PDF (for New and revised Submissions)</li> </ul>		
Exclude from Auxiliary PDF (for New and Revised Submissions)		
Publisher gets file:		

## **Submission Production Task Configuration**

#### **Repository Notification**

If one or more submission files were uploaded to a repository, completing this task can trigger a metadata deposit to notify the repository that the associated submission has been published.

This setting should only be selected for the task that occurs at the end of the production workflow, and indicates that a submission has been published.






### Resources

- EMHelp Articles
- EM/PM Release Notes Documentation
- Aries Ecosystem
  - <u>Aries Ecosystem: Connecting Publishers with the Right</u>
     <u>Technology</u>
- Aries Video Library & Blog
  - <u>Automating Research COI Disclosures with Convey</u>
  - <u>Automated Reference Checking</u>
  - Engaging Authors in China through the WeChat Gateway and EM
- Your Account Coordinator!







# **Questions?**

## Thank you!

#### Stay Connected

Eric Graham Technical Product Manager Egraham@ariessys.com

Beth Fitzhenry-Neale Product Manager Bfitzhenry-neale@ariessys.com





50 High Street, Suite 21 North Andover, MA 01845 USA

#### www.ariessys.com